

MODEL

HRIW-25 T4F

60Hz MOBILE/PRIME/STANDBY POWER

25kW/60Hz/MOBILE/1800RPM



VOLTAGE VAC	120/240V		120/208V		139/240V		277/480V		347/600V**	
RATING	Prime	Standby	Prime	Standby	Prime	Standby	Prime	Standby	Prime	Standby
PHASE	ſ	1		3		3		3		3
PF	1.	.0	C).8	().8	().8	(0.8
HZ	60		60		60		60		60	
KW	19.9	21.8	20	22.0	20	22.0	20	22.0	N/A	N/A
KVA	19.9	21.8	25.0	28.0	25.0	28.0	25.0	28.0	N/A	N/A
AMPS	82.1	90.8	69	76	60	66	30	33	N/A	N/A
SKVA@30% VOLTAGE DIP	24		:	32	:	32		48	١	N/A

Description

HIPOWER[®] Mobile generators are an efficient, reliable and versatile source of mobile electrical power. Designed to operate in the most extreme working conditions. All HIPOWER[®] Mobile Generators combine an innovative design and the use of high quality materials that provide the user with the most dependable power that you can rely on for non-stop power with easy to operate controls.

Powered by a radiator-cooled, industrial ISUZU Diesel engine, which meets current Environmental Protection Agency (EPA) TIER 4 Final non-road exhaust emission regulations, driving a single bearing, four-pole, three-phase alternator, with IP23 protection. The Prime Power kVA rating for generator set is given with a 105 degree °C alternator winding temperature rise.

HIPOWER® Features and Benefits

ISUZU Diesel Engine: Long-life, heavy-duty, 4-cycle, direct injection engine for economy of operation and maximum reliability and durability. Capable of full rated load acceptance in one step.

Cooling: Radiator with belt driven pusher fan.

Air Filter: Heavy-duty replaceable element air-cleaner.

Alternator: Single bearing, rotating field, self-excited, self-ventilated, 12-wire reconnectable, 60Hz brushless alternator with permanent magnetic generator (EBS), with Class H insulation. Automatic voltage regulator (AVR) providing close voltage regulation and skVA starting capability for electric motor loads.

Certification: ISO 8528-5.

HIPOWER® Features and Benefits

Fuel Tank: Environmentally friendly steel base welded sub-base fuel tank with internal filling system and 110% containment capability for any diesel fuel, coolant or engine oil spills. Easy access for maintenance activities.

Enclosure: Fully sound attenuated enclosure, fabricated in 14-gauge steel, powder coated with finish that exceeds 1400-hr salt spray test, curved edges, minimum outside fasteners and single point lift. Ample layer of durable foam sound insulating material placed all around the inside of the container, doors and ducting with metal retaining frames. It can be cleaned with high-pressure water and is oil and fire resistant. Vertical air discharge for quiet operation. Wide steel lockable access doors with rubber seals, easy access for maintenance and service activities, lift off die cast zinc textured black hinges, corrosion resistant hardware and fasteners.

Exhaust: Low noise, steel residential-type exhaust silencer with rain cap.

Fuel Filtration: Standard and secondary water separator with visible level on fuel filters

Voltage Selector Switch: Three-position, manual voltage selector switch. Lockable in three positions for switching set between 120/240V single phase and 120/208 and 277/480V 3-phase.

Controls: Digital control panel with manual and automatic start and stop features. Many programmable automatic functions for local and remote controls with LED lights, tamper proof engine hour recorder. Load Connections: Covered distribution panel for easy access to cable power outlets, receptacles, lugs and Camloks.





APPLICATION DATA

ENGINE SPECIFICATION	
Manufacturer	ISUZU
Model	4LE2T
EPA certified	Tier 4 FINAL
Crankshaft speed	1,800 rpm
Туре	Diesel, 4-stroke
Injection	Direct
Aspiration	Turbocharged
Number of Cylinders	4
Cylinder arrangement	In-line
Displacement CID (liters)	133 (2.2)
Bore and Stroke ins (mm)	3.3x3.7 (85X 96)
Nominal power	40.2 hp
Cooling	Liquid
Governor	Electronic
Governor Regulation Class	ISO 8528 Part 1 Class G3
Frequency Regulation	Isochronous
Starting motor & alternator	12 volt
Compression ratio	17.6:1
Air cleaner type	Heavy duty - single cartridge
Exhaust gas flow cu. ft./minute (cu.m. /minute)	191(5.4)
Max. Exhaust temp at full load degrees °F (°C)	896 (480)
Max. permissible back pressure - ins H2O (kPA)	21.6 (7.5)
COOLING SYSTEM	
Engine cooling air flow - cu. ft./min (cu. m/min)	95.8 (2.71)
Alternator cooling flow - cu. ft./min (cu. m/min)	251 (7.05)
Total cooling air flow (engine + alternator + combustion) - cu. ft./min (cu. m/min)	1366 (38)
Total cooling capacity - US gallons (liters)	3.8 (14.1)
Max. Operating Temperature °F (°C)	122 (50)
LUBRICATION SYSTEM	
Oil pan capacity - US gallons (liters)	2.25 (8.39)
Oil pan capacity with filter - US gallons (liters)	2.75 (10.3)
Oil cooler	Liquid
Recommended lubricating oil grade	SAE 10W-40 conventional DH4 (refer to owners manual)
Oil consumption at full load	< 0.1% of fuel consumption
Oil pressure – psi (kPA)	65 (450)
ENGINE ELECTRICAL SYSTEM	12 volt
Starting motor voltage	
Cold Cranking Amps - minimum	53 Amp
Battery charging Alternantor	110 Amp
Battery capacity	600 Amps

16600 S. Theden Street, Olathe, KS 66062 Tel: 913 495 5557 | Fax: 913 495 5575 | **www. hipowersystems.com**





APPLICATION DATA

FUEL SYSTEM					
Recommended fuel	# 2 - ULSD				
Fuel supply line, min. ID mm(in.)	9.5 - (3/8″)				
Fuel return line,min. ID, mm (in.)	9.5 - (3/8")				
Max. lift, fuel pump, type, m (ft)	TBD				
Fuel filter	Secondary 8 Microns @ 98% Efficienc	у			
FUEL COMPSUNTION	Standby Power Rating	Prime Power Rating			
100% load – US gallons/hour	TBD	1.62 (6.12)			
75% load - US gallons/hour	TBD	1.21(4.58)			
50% load - US gallons/hour	TBD	0.56 (2.11)			
25% load - US gallons/hour (liters)	TBD	0.40 (1.52)			
ALTERNATOR SPECIFICATION					
Manufacturer	STAMFORD				
Model	S0L2P1 with AUX Winding				
Voltages	120/208V - 277/480V - 120/240V				
Alternator Type	Four pole, rotating field				
Excitation System	Brushless. Aux winding-excited				
Power factor	0.8 / 1.0				
Number of leads	12 leads, reconnectable				
Stator Pitch	2/3				
Insulation	Class H				
Windings – Temperature Rise	Class F (105/40° C)				
Enclosure (IEC-34-S)	IP23				
Bearing	Single, sealed				
Coupling	Flexible disc				
Amortisseur windings	Full				
Voltage regulation – no load to full load with MX341 AVR	± 1%				
TIF	<50				
Radio Frequency Emissions compliance	Meets requirements of most industrial	and commercial applications			
Line harmonics	5% maximum				
STANDARD ACCESSORIES					
Air Filter Restriction Indicator	Rheostat- Potenciometer on the fron	t panel			
Leakage Detection Sensor	Low Coolant Level Sensor				
Battery Switch	Shunt Trip on MLCB				
Crankcase Ventilation Filter	• 3 Position Voltage Selector Switch				
Coolant Drain Extention	PMG Excitation on Alternator				
Distribution Panel 400A	Leakage Detector Sensor				
• Extended Maintenance Interval up to 500 Hrs.	• Leak Proof Tray				

• Distribution power panel - (Receptacle only)

NEMA 3R/IP67 0.09" Steel panel, black powder coated, weather proof rated; individual Square-D QOU branch breakers; 2 x 20A 125V NEMA5-20 GFCI duplex receptacles; 3 x 50A 125/250V CS6369 twist-lock receptacles & Lexan covers; 1 x15A 125V NEMA 5-15P Shore line connector.

OPTIONAL ACCESSORIES						
Battery Blanket	Buck Transformer for Auxiliary 120VAC Outlets					
• Hydronic heater (5 kw)	Water Jacket Heater					
Lojack transmiter, Installed	Control Panel Heater					
• 6 Amp - 10 Amp battery charger, 12/24V, UL Listed	• Oil Pan Heater					
• 3-Way Fuel valve	• 4 Position Voltage Selector Switch					

• Distribution power panel - (Camloks connections)

1 set 400A single pin Camlocks rated 400A with snap covers; color coded Camlocks 3Ph - 5W black, red blue, white & green; pad lockable 1/4 turn door access with cable trap; auxiliary bus bars with mechanical lugs; 1 single barrel lug per phase; mechanical lugs up to 250MCM cable.

HIMOINSA POWER SYSTEMS, INC.

Codes and Standards Compliances used where applicable



ANSI



CONTROL SYSTEMS STANDARD FEATURES - Generator Digital Control Panel

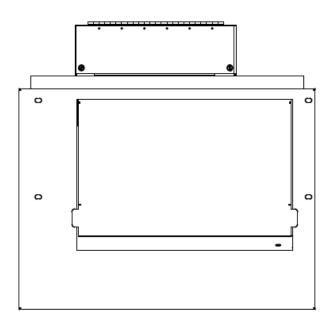
HIPOWER® COMAP IntelliLite MRS16 Control Panel: The IntelliLite MRS16 digital control panel is back-lit with icon LCD text display, and is PC configurable. IntelliLite MRS16 is a comprehensive controller for single gen-sets operating in Standby or Prime modes. Compact construction is optimized for these purposes and various modifications allow customers to select the optimum operation mode for a particular application.

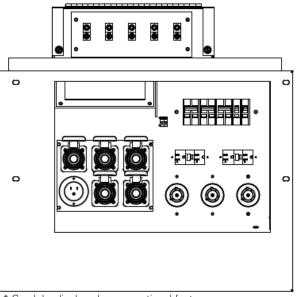
Engine alarms included: High coolant temperature, low oil pressure, low coolant level, unexpected shutdown, low fuel level, stop failure, low battery voltage, battery charging alternator failure, over-speed, under-speed, start failure and emergency stop. Support of engines with ECU (J1939, Modbus and other proprietary interfaces); alarm codes displayed in text form.



Alternator alarms included: Overload, unbalanced voltage, over voltage, under voltage, over frequency, under frequency, short circuit, reverse power, and incorrect phase sequence.

DISTRIBUTION PANEL VIEW





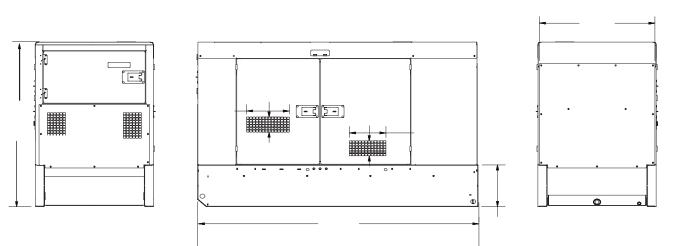
* Camloks displayed are an optional feature.





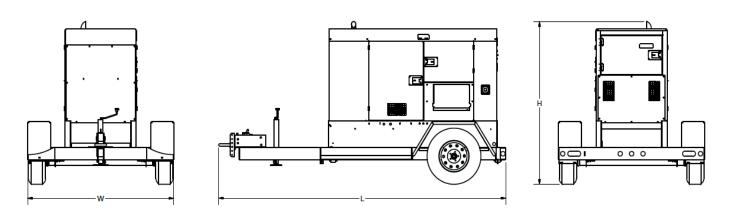
DIMENSIONS, WEIGHTS & SOUND LEVELS

ENCLOSED SET



CONFIGURATION	Fuel Tank Data (base option)		Generator Data *					
	Run Time Hours	Capacity (Gals)	L = Length	W = Width	H = Height	Weight Ibs	dBA	
Enclosed Set	41	80	88.6″	37.4″	62.1″	2,150	63	

ENCLOSED SET WITH TRAILER



CONFIGURATION	Fuel Tank Dat	a (base option)	Generator Data *					
	Run Time Hours	Capacity (Gals)	L = Length	W = Width	H = Height	Weight Ibs	dBA	
Enclosed Set with Trailer	41	80	146.0	70.0	80.0	2,578	63	

* All measurements are approximate and for estimation purposes only. Weights are without fuel tank. Sound levels measured at 23ft (7m) and does not account for ambient site conditions.



Certified to CSA STD C22.2#100 Certified to CSA STD C22.2#14

REV5

HIMOINSA POWER SYSTEMS, INC. 16600 S. Theden Street, Olathe, KS 66062 Tel: 913 495 5557 | Fax: 913 495 5575 | www. hipowersystems.com



