ONAN GENERATOR ACCESSORIES









CONTENTS

ONAN GENERATORS
INSTALLATION TEMPLATES3
MOUNTING AND AIR FLOW KITS4
HGJBB
KY
HGJAx5
HDKCx16
FUEL SYSTEM KITS18
ELECTRICAL SYSTEM ACCESSORIES20
Control Panels, Gauges and Displays
Remote Panel Harnesses
Energy Command Controls and Harnesses 28 Electrical Kits
AC Conduits & Junction Box Kits
AC Transfer Switches
LP FUEL SYSTEM ACCESSORIES
LP Fuel Lines
LP Brass Fittings
Pressure Regulators32
TAILPIPE & EXHAUST KITS
PROTEC PTO ACCESSORIES40
HYDRAULIC GENERATOR ACCESSORIES40
FAN CONVERSION KITS42
COOLANT OVERELOW RECOVERY 42

ONAN GENERATORS

In some sections the models are grouped together for the product family.

HGJAx = HGJAA, HGJAB, HGJAD, HGJAE

HDKBx = HDKBB, HDKBC

HDKAx = HDKAH, HKDAK, HDKAT, HDKAU,

HDKAV

HDKCx = HDKCA, HDKCB, HDKCC, HDKCD

INSTALLATION TEMPLATES

Dealers to contact their local Cummins Sales and Service to order templates.

Compartment Mount Template

DESCRIPTION

A paper guide for making the mounting and cooling holes required to properly install generator.

Underfloor Mount Template

DESCRIPTION

A paper guide for making the mounting holes required to properly install generator.

MODEL	COMPARTMENT MOUNT TEMPLATE	UNDERFLOOR MOUNT TEMPLATE
HGJBB	A043N434	A043N581
KY	0539-1546-01	0539-1535-01
HGJAx	0539-2057	NA
HDKBx	0539-2152	NA
HDKAx	0539-1810	NA
HDKCx 0539-4844		NA
HDKAL	0539-1962	NA

MOUNTING AND AIR FLOW KITS

A042W103

Underfloor Mounting Kit

DESCRIPTION

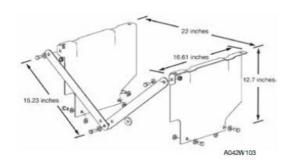
Hard mount kit for underfloor installations.

INSTRUCTION SHEET

A043F758

COMPATIBILITY

HGJBB



026-00532

Underfloor Mounting Kit with Secondary Isolation

DESCRIPTION

Double isolation kit for underfloor installations.

BENEFITS

Reduces the transmitted vibration to the vehicle.

COMPATIBILITY

HGJBB



A043F935

Retro Adaptor from KV

DESCRIPTION

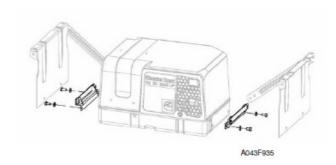
Allows HGJBB to be installed with KV underfloor mounting kit (0403-2689/026-00123, sold separately).

INSTALLATION NOTES

Designed when replacing a KV that was mounted with the 0403-2689/026-00123 mounting kit.

COMPATIBILITY

HGJBB



A030X652

Underfloor Mounting Kit

DESCRIPTION

Underfloor Mounting Kit with Secondary Isolation

BENEFITS

Reduces the transmitted vibration to the vehicle.

KIT INCLUDES

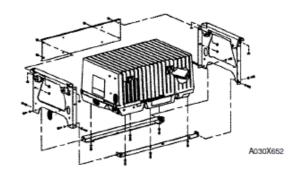
Brackets and hardware.

INSTRUCTION SHEET

G187

COMPATIBILITY

KY



Underfloor Base Tray

DESCRIPTION

This tray is designed to adapt the KY series genset to the bolt pattern of the sides of the HGJAx generator.

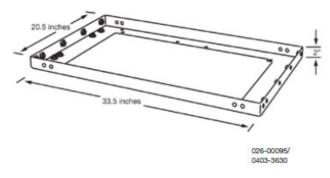
INSTRUCTION SHEET

G208

COMPATIBILITY

KY





026-00211

Riser Tray-4 Inch

DESCRIPTION

This tray is designed to divert hot discharge cooling air in front of the frame rail on towable installations and provide bottom clearance to access oil drain plug.

COMPATIBILITY

KY



026-00342

3 Inch Black Riser

DESCRIPTION

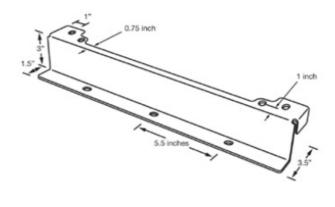
3 inch Black Riser is used for providing 3" of clearance below the generator when mounted in a compartment.

INSTALLATION NOTE

Will likely require additional ducting of hot cooling air out of the compartment.

COMPATIBILITY

KY



026-00342

MOUNTING TRAY

026-00474

Underfloor Mounting Tray

DESCRIPTION

For underfloor applications only.

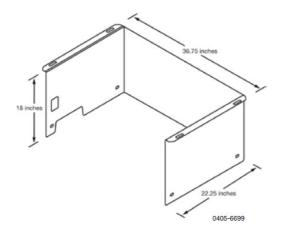
INCLUDES

Generator tray, powder-coated black

COMPATIBILITY



026-00474



Side Stringer

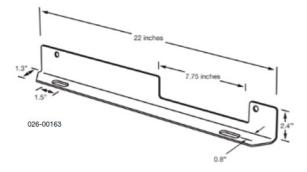
DESCRIPTION

Side stringer for mounting to a set of slides to a generator installation. These are sold individually but you need two to install the generator with slides.

COMPATIBILITY

HGJAx





026-00285

External Door

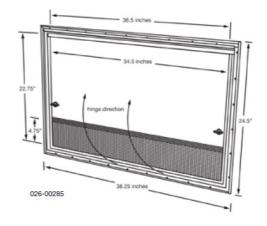
DESCRIPTION

External door measuring 36.5" x 22.75" with a lower vent to provide an area for air intake when using discharge riser with wraps and discharging air through the floor.

COMPATIBILITY

HGJAx





026-00380

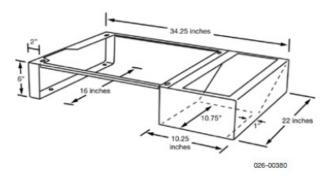
Riser Kit

DESCRIPTION

Riser and installation tray measures 34.25" long, 22" deep and 6" tall. This provides the height required for clearance for a floor or compartment mount. Powder coat black.

COMPATIBILITY





026-00279 *Towable Tray*

DESCRIPTION


Allows installation of generator in compartments that do not have enough depth while maintaining proper air flow. This has an angle on the front to match up with fifth wheels.

BENEFITS

Separates the intake and exhaust cooling air. Powder-coat black

COMPATIBILITY

HGJAx



026-00169

Compartment Kit w/ Standard Door

DESCRIPTION

Compartment box for applications requiring a sealed location.

BENEFITS

Allows for fresh air to be drawn from the front of the compartment.

KIT INCLUDES

Compartment (ref. 026-00157), Door (ref. 026-00292), discharge wrap (ref. 026-00375) and two risers (ref. 026-00167). Powder-coat white

COMPATIBILITY

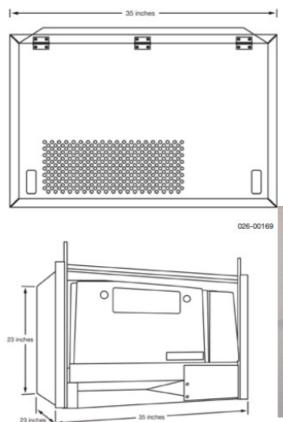












Compartment Kit w/ Flush Door

DESCRIPTION

Compartment box for applications requiring a sealed location.

BENEFITS


Allows for fresh air to be drawn from the front of the compartment.

KIT INCLUDES

Compartment (ref. 026-00157), Door (ref. 026-00293), discharge wrap (ref. 026-00375) and two risers (ref. 026-00167). Powder-coat white

COMPATIBILITY

HGJAx





026-00192

Compartment Kit w/Outer Door

DESCRIPTION

Compartment box for applications requiring a sealed location.

BENEFITS

Allows for fresh air to be drawn from the front of the compartment.

KIT INCLUDES

Compartment (ref. 026-00157), Door (ref. 026-00294), discharge wrap (ref. 026-00375) and two risers (ref. 026-00167). Powder-coat white

COMPATIBILITY





Underfloor Mounting Kit

DESCRIPTION

Underfloor kit that allows generator to slide out 22 inches for easy access.

KIT INCLUDES

Upper Tray (ref. 026-00117), Lower Tray (ref. 026-00138), Slide Rail Set (ref. 699-01082) and hardware. Powder-coat black

COMPATIBILITY

HGJAx





026-00151Underfloor Mounting Kit w/ Door

DESCRIPTION

Underfloor kit that allows generator to slide out 22 inches for easy access.

KIT INCLUDES

Upper Tray (ref. 026-00117), Lower Tray (ref. 026-00138), Slide Rail Set (ref. 699-01082), a 17-1/4" \times 41-1/4" white Door (ref. 699-01074) and hardware. Powder-coat black trays, door painted white

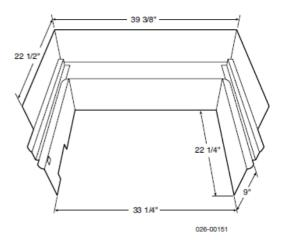
COMPATIBILITY











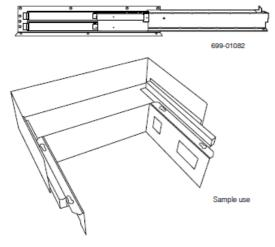
Compartment Slide Rail Set

DESCRIPTION

Used with underfloor mounting kits (ref. 026-00165 and 026-00151, sold separately). Each slide rail assembly measures 22" x 4-1/2" with a 22" travel (extension). Maximum load capacity is 500 lbs closed and 350 lbs at full extension. Used with part # 026-00163 side stringer.

COMPATIBILITY

HGJAx





026-00292

Standard Compartment Door

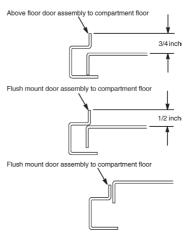
DESCRIPTION

Exterior compartment door that can be used with our compartment or in a separate application. Powder-coat white

COMPATIBILITY

HGJAx





026-00293

Flush Mount Compartment Door

DESCRIPTION

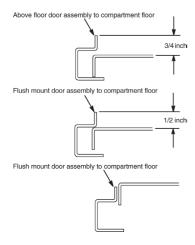
Exterior compartment door that can be used with our compartment or in a separate application. Powder-coat white

INSTALLATION

Intended for box truck installation

COMPATIBILITY





Outer Mount Compartment Door

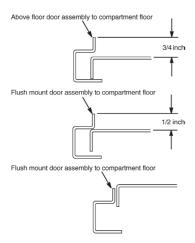
DESCRIPTION

Exterior compartment door that can be used with our compartment or in a separate application. Powder-coat white

INSTALLATION

For installation on side of vehicle when you want to be able to remove the generator without disturbing the door frame.






COMPATIBILITY

HGJAx699-01074

026-00167

4 inch White Riser



026-00164

4 inch Black Riser



DESCRIPTION

Riser for installation that require additional height of 4-inches. Not intended to be used for installations used to pull air through the door. Available in Powder-coat white or black

INSTALLATION

Two risers required per installation.

026-00193

6 inch White Riser



6 inch Black Riser



DESCRIPTION

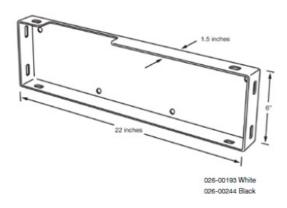
Riser for installation that require additional height to meet the 6-inch unobstructed air flow requirements, or when the installation will bring cooling air in the front of the door. Available in Powder-coat white or black.

INSTALLATION

Two risers required per installation.

COMPATIBILITY

HGJAx

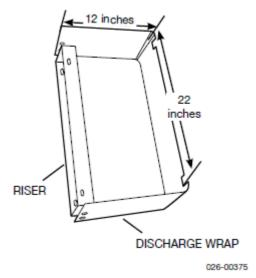


026-00374 4 inch Black Discharge Wrap



026-003754 inch White Discharge Wrap





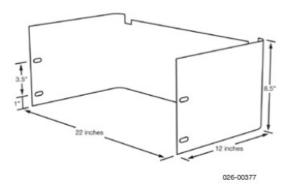
026-00376 6 inch Black Discharge Wrap



026-00376

026-00377 6 inch White Discharge Wrap





BENEFITS

Wraps around generator base to discharge air through the floor.

INSTALLATION

Used when all or part of the generator air flow (intake and exhaust) is blocked or does not meet 12-inch ground clearance requirement. Six inches of unobstructed air flow is required for proper generator operation when installation will bring cooling air through the front of a door.

COMPATIBILITY

HGJAx

026-00201

Front/Rear Exit Duct Kit

DESCRIPTION

Allows generator to be mounted in a compartment with the intake air flowing through the door or floor and exhaust air flowing through the compartment door

KIT INCLUDES

White lower discharge bracket (ref. 026-00194), two 6 inch white risers (026-00193), white discharge

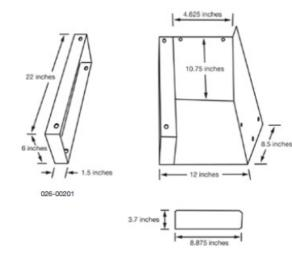
deflector (ref. 026-00195), exhaust port cover (ref. 026-00198) and hardware.

COMPATIBILITY









Air Discharge Duct-Rear

DESCRIPTION

Ducts cooling air to the rear of the generator.

KIT INCLUDES

Air discharge duct and mounting hardware.

INSTALLATION NOTES

Designed to discharge air towards the rear of the generator. Works best on curb side installations where the cooling air outlet is in front of the inlet causing recirculation when the vehicle is in motion.

COMPATIBILITY

HGJAx



026-00534Air Discharge Duct—Rear

DESCRIPTION

Ducts cooling air to the rear of the generator. Similar to 026-00531 but has a wider opening in the instance that there is an obstruction behind the generator.

KIT INCLUDES

Air discharge duct

INSTALLATION NOTES

Designed for curb side installations where the cooling air outlet is in front of the inlet causing recirculation when the vehicle is in motion.

COMPATIBILITY

HGJAx



026-00522Air Discharge Duct—Right

DESCRIPTION

Ducts cooling air to the right of the generator.

COMPATIBILITY

HGJAx




026-00535Air Discharge Duct—Right

DESCRIPTION

Ducts cooling air to the right of the generator with cutout for exhaust pipe.

COMPATIBILITY



Air Discharge Vane- Rear

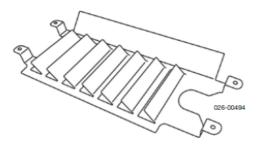
DESCRIPTION

Direct cooling air outlet towards the rear of the generator.

COMPATIBILITY

HGJAx





026-00495

Air Discharge Vane- Side

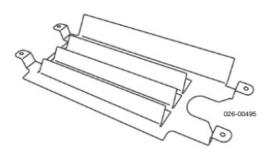
DESCRIPTION

Direct cooling air outlet towards the right side of the generator away from the inlet.

COMPATIBILITY

HGJAx





026-00364

Side Slide Tray

DESCRIPTION

Side slide to allow side installations to slide out for easy access.

INSTALLATION NOTES

Can be used with or without slide rail set. Tray provides 17-3/4 inches of travel when used with heavy duty slide rail set (ref. 050-00012, sold separately).

COMPATIBILITY

HDKAx



026-00430

Slide Stringers

DESCRIPTION

Used to mount slide rails (050-00012 (sold separately) to floor This allows generator to slide out of a side mount application. Must purchase 2 per install.

COMPATIBILITY

HDKAx



Heavy Duty Slide Rail Set

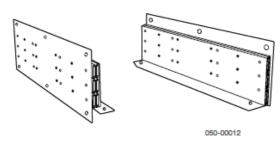
DESCRIPTION

Each slide assembly measure 22 inches x 7 inches with a 23 inch travel (extension). Maximum load capacity is 816 lbs at full extension. Can be used with narrow side mount frame (ref. 026-00364, sold separately) and side stringers (ref. 026-00430, sold separately).

COMPATIBILITY

HDKAx, HDKCx





026-00314

Slide Tray

DESCRIPTION

Tray allows generator to be extended (slide out) 28-1/2 inches from mounting tray for easy access. Designed for easy generator removal.

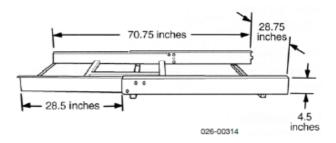
INSTALLATION

Commonly used on diesel pusher style coaches with front mount generator.

COMPATIBILITY

HDKAx





026-00315

Slide Tray

DESCRIPTION

Tray allows generator to be extended (slide out) 28-1/2 inches from mounting tray for easy access. Designed for easy generator removal.

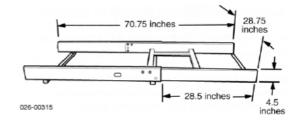


INSTALLATION

Commonly used on diesel pusher style coaches with front mount generator.

COMPATIBILITY

HDKCx



Air Dam

DESCRIPTION

Air Dam to deflect fresh air intake when generator is mounted below vehicle body

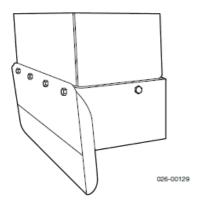
INSTALLATION

Suggested when mounting generator below vehicle body.

COMPATIBILITY

HDKAx, HDKCx





FUEL SYSTEM KITS

0541-1002

EFI Fuel Pump Kit

DESCRIPTION

EFI fuel pump kit required to be mounted on the chassis when installing EFI generator.

KIT INCLUDES

EFI fuel pump with rubber isolators and universal mounting bracket, 6 feet of ½ inch ID suction hose, 15 foot wiring harness, clamps and hardware.

INSTALLATION NOTES

High pressure fuel hose required from pump to generator is not supplied as part of the kit.

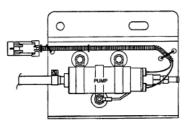
INSTRUCTION SHEET

G591

COMPATIBILITY

HGJAA, HGJAD





0154-100

0541-0530

Fuel Pump Kit

DESCRIPTION

For use when the generator is mounted higher than 36 inches from the fuel source.

KIT INCLUDES

Pump, wiring harness and grommet

INSTRUCTION SHEET

G300

COMPATIBILITY

HGJBB, KY, HGJAB, HGJAE, HDKBx, HDKAx, HDKCx, HDKAL, HDKAG



0541-0564

Fuel Pump Kit

DESCRIPTION

For use when the generator is mounted higher than 36 inches from the fuel source.

KIT INCLUDES

Pump with straight in and out 1/8-27 NPSF fittings and wire connectors.

INSTRUCTION SHEET

G435

COMPATIBILITY

HGJBB, KY, HGJAB, HGJAE, HDKBx, HDKAx, HDKCx, HDKAL, HDKAG



038-00201Sprinter Fuel Return Line Kit

DESCRIPTION

3/8 inch Sprinter Fuel Return Line Kit for routing fuel return for diesel units to the OEM Fuel System, includes 3/8 inch pick up for fuel supply.

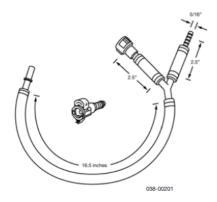
KIT INCLUDES

Instruction Sheet

COMPATIBILITY

HDZAA





0149-2573

Fuel Filter / Water Separator Kit

DESCRIPTION

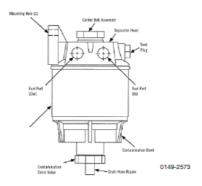
For use with diesel generators on the supply side of the fuel system.

INSTRUCTION SHEET

G297

COMPATIBILITY

HDKBx, HDKAx, HDKCx, HDKAL, HDKAG



0541-0531

Remote Air Cleaner Kit

DESCRIPTION

For use when access to the set mounted air cleaner is limited.

INSTRUCTION SHEET

G299

COMPATIBILITY

HDKAT, HDKAU, HDKAV



0300-5331

ELECTRICAL SYSTEM ACCESSORIES

CONTROL PANELS, GAUGES AND DISPLAYS

0300-5331

Start/Stop Switch Panel— Gasoline & LP Generators

0300-4942

Start/Stop Switch Panel— Quiet Diesel Generators

0300-4939

Start/Stop Switch Panel— Standard Diesel Generators

699-00589

Start/Stop Switch Panel-Universal

DESCRIPTION

Start/Stop remote panel. Features an illuminated Start/Stop rocker switch and mounting plate.

KIT INCLUDES

Panel switch, mounting screws and wiring diagram

INSTRUCTION SHEETS

C590 (ref. 0300-5331) C539 (ref. 0300-4942) C538 (ref. 0300-4939)

PART NO.	MATES WITH HARNESS	FOR USE WITH MODELS	
0300-5331	0338-3489-01 (10 ft)	HGJBB, KY, HGJAx	
	0338-3489-02 (30 ft)		
0300-4942	0338-3490-01 (10 ft)	HDKBx, HDKAx,	
	0338-3490-02 (30 ft)	HDKCx	
0300-4939	0338-3490-01 (10 ft)	HDKAL	
	0338-3490-02 (30 ft)		
	0338-2237 (15 ft)	HDKAG	
	0338-2238 (25 ft)		
699-00589	044-00003 (10 ft)	HGJBB, KY, HGJAx, HDKBx, HDKAx, HDKCx, HDKAL, HDKAG	
	044-00055 (12 ft)		
	044-00026 (25 ft)	Gasoline	
	044-00071 (50 ft)	Gasoline, LP Gasoline Diesel	
	044-00050 (60 ft)		
	044-00062 (25 ft)		
	044-00057 (15 ft)	Diesel	



0300-5331



0300-4942



0300-4939



699-00589

Start/Stop Switch and Analog Hourmeter Panel—Gasoline & LP Generators

028-00022

Start/Stop Switch and LCD Hourmeter Panel—Gasoline & LP Generators

0300-4943

Start/Stop Switch and Analog Hourmeter Panel—Quiet Diesel Generators

0300-4940

Start/Stop Switch and Analog Hourmeter Panel—Standard Diesel Generators

028-00023

Start/Stop Switch and LCD Hourmeter Panel—Quiet Diesel Generators

DESCRIPTION

Start/Stop and Hourmeter remote panel. Features an illuminated Start/Stop rocker switch, hourmeter and mounting plate.

KIT INCLUDES

Panel assembly, mounting screws and wiring diagram.

INSTRUCTION SHEETS

C590 (ref. 0300-5332) C539 (ref. 0300-4943) C538 (ref. 0300-4940)

PART NO.	MATES WITH HARNESS	FOR USE WITH MODELS	
0300-5332	0338-3489-01 (10 ft)	HGJBB, KY,	
	0338-3489-02 (30 ft)	HGJAx	
028-00022	044-00055 (12 in)	HGJBB, KY,	
	044-00026 (25 ft)	HGJAx	
	044-00041 (40 ft)]	
	044-00071 (50 ft)]	
	044-00050 (60 ft)]	
0300-4943	0338-3490-01 (10 ft)	HDKBx, HDKAx,	
	0338-3490-02 (30 ft)	HDKCx	
0300-4940	0338-3490-01 (10 ft)	HDKAL	
	0338-3490-02 (30 ft)]	
	0338-2237 (15 ft)	HDKAG	
	0338-2238 (25 ft)]	
028-00023	044-00010 (12 in)	HDKBx, HDKAx,	
	044-00057 (15 ft)	HDKCx	
	044-00062 (25 ft)]	
	044-00063 (40 ft)]	
	044-00072 (50 ft)]	



028-00023



0300-5332



028-00022



0300-4943



0300-4940

Start/Stop Switch and DC Voltmeter Panel—Gasoline & LP Generators

0300-4944

Start/Stop Switch and DC Voltmeter Panel—Quiet Diesel Generators

0300-4941

Start/Stop Switch and DC Voltmeter Panel—Standard Diesel Generators

DESCRIPTION

Start/Stop and DC Voltmeter remote panel. Features an illuminated Start/Stop rocker switch, DC voltmeter and mounting plate.

KIT INCLUDES

Panel assembly, mounting screws and instruction sheet.

INSTRUCTION SHEETS

C590 (ref. 0300-5333) C539 (ref. 0300-4944) C538 (ref. 0300-4941)

PART NO.	MATES WITH HARNESS	FOR USE WITH MODELS	
0300-5333	0338-3489-01 (10 ft)	HGJBB, KY,	
	0338-3489-02 (30 ft)	HGJAx	
0300-4944	0338-3490-01 (10 ft)	HDKBx, HDKAx,	
	0338-3490-02 (30 ft)	HDKCx	
0300-4941	0338-3490-01 (10 ft)	HDKAL	
	0338-3490-02 (30 ft)		
	0338-2237 (15 ft)	HDKAG	
	0338-2238 (25 ft)]	



0300-5333



0300-4944



0300-4941

Round Hourmeter

699-00988

Round Hourmeter Kit

KIT INCLUDES

Hourmeter (ref. 699-00986) and a universal aluminum mounting bracket

028-00031

LCD Hourmeter

COMPATIBILITY

All generators except HDZAA



699-00986



699-00988



028-00031

0300-5026

Remote Gauge Panel

DESCRIPTION

Features an illuminated Start/Stop rocker switch, analog hourmeter, oil pressure gauge, coolant temperature gauge, DC voltmeter and mounting plate.

KIT INCLUDES

Panel assembly, mounting screws and instruction sheet.

INSTRUCTION NOTES

When used on a HDKAL, also requires oil pressure sender Part # 193-0244-99 and coolant temperature sender Part # 193-0318 (not included).

INSTRUCTION SHEET

C546

COMPATIBILITY

PART NO.	MATES WITH HARNESS	FOR USE WITH MODELS
0300-5026	0338-3490-01 (10 ft)	HDKAL
	0338-3490-02 (30 ft)	
	0338-2237 (15 ft)	HDKAG
	0338-2238 (25 ft)	



0300-5026

0300-5027

Remote Gauge Panel QD

DESCRIPTION

Features an illuminated Start/Stop rocker switch, analog hourmeter, oil pressure gauge, coolant temperature gauge, DC voltmeter and mounting plate.

KIT INCLUDES

Panel assembly, mounting screws and instruction sheet.

INSTRUCTION SHEET

C547

COMPATIBILITY

PART NO.	MATES WITH HARNESS	FOR USE WITH MODELS
0300-5027	0338-3490-01 (10 ft)	HDKAx
	0338-3490-02 (30 ft)	



0300-5027

699-01001

Start/Stop Switch

DESCRIPTION

Illuminated Start/Stop rocker switch

COMPATIBILITY

All generators except HDZAA



699-01001

028-00019

Switch and LCD Meter with Fuel Gauge

DESCRIPTION

Start/Stop Switch and LCD Hourmeter with fuel gauge for gasoline generator installations.

COMPATIBILITY

HGJBB, KY, HGJAx



028-00019

REMOTE PANEL HARNESSES

0338-3489-01

Remote Panel Harness-10 Foot

0338-3489-02

Remote Panel Harness—30 Foot

044-00003

Remote Panel Harness-10 Foot

044-00055

Remote Panel Harness-12 Foot

044-00026

Remote Panel Harness-25 Foot

044-00041

Remote Panel Harness-40 Foot

044-00071

Remote Panel Harness-50 Foot

044-00050

Remote Panel Harness-60 Foot

DESCRIPTION

Remote panel harness that mates with the remote panel connector on the generator to the connector(s) on the remote panel for gasoline and LP generators.

PART NO.	FOR USE WITH CONTROL PANELS
0338-3489-01 0338-3489-02	0300-5331 0300-5332 0300-5333
044-00003 044-00026 044-00041 044-00050 044-00055	028-00022 699-00589





044-00003 - 044-00071



Remote Panel Harness-10 Foot

0338-3490-02

Remote Panel Harness-30 Foot

044-00070

Remote Panel Harness—12 Foot

044-00057

Remote Panel Harness-15 Foot

044-00062

Remote Panel Harness-25 Foot

044-00063

Remote Panel Harness-40 Foot

044-00072

Remote Panel Harness-50 Foot

DESCRIPTION

Remote panel harness that mates with the remote panel connector on the generator to the connector(s) on the remote panel for diesel generators except HDZAA and HDKAG

COMPATIBILITY

PART NO.	FOR USE WITH CONTROL PANELS
0338-3490-01 0338-3490-02	0300-4942 0300-4943 0300-4944 0300-5027
044-00057 044-00062 044-00063 044-00072	028-00023 699-00589





044-00010 - 044-00072

044-00137

Remote Panel Harness-25 Foot

DESCRIPTION

Remote panel harness that mates with the remote panel connector on the generator to the connector on the remote panel for the QD 3200 diesel generator.

COMPATIBILITY

HDZAA



044-00137

0338-2237

Remote Panel Harness-15 Foot

0338-2238

Remote Panel Harness-25 Foot

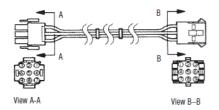
DESCRIPTION

Remote panel harnesses that mates with the remote panel connector on the generator to the connector on the remote panels for the HDKAG diesel generator.

COMPATIBILITY

HDKAG

PART NO.	FOR USE WITH CONTROL PANELS
0338-2237	0300-4939
0338-2238	0300-4940
	0300-4941



044-00080

Diesel Y Harness

DESCRIPTION

10 pin "Y" connector for Quiet Diesel products, used for integrating a branch control circuit.

COMPATIBILITY

HDKBx, HDKAx, HDKCx



044-00080

0300-4946 GASOLINE

Pigtail to Generator

0300-4947 DIESEL

Pigtail to Generator

0338-2102 DIESEL

Pigtail to Generator

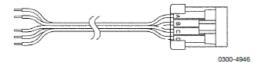
DESCRIPTION

Features a connector that mates with the remote panel connector at the generator and 6 inches of wire without terminals.

COMPATIBILITY

PART NO.	FOR USE WITH MODELS
0300-4946	HGJBB, KY, HGJAx
0300-494	HDKBx, HDKAx, HDKCx, HDKAL
0338-2102	HDKAG





0300-4946





0300-4947





0338-2102

0305-0979 GASOLINE

Pigtail to Generator Kit

DESCRIPTION

Pigtail kit that mates with the remote panel connector at the generator and 6 inches of wire without terminals.

KIT INCLUDES

0300-4946 Pigtail plus sealed splices.

INSTRUCTION SHEET

C571

COMPATIBILITY HGJBB, KY, HGJAX





0338-4156 GASOLINE

Pigtail to Generator, 6 Inches with Continuous Stop Wire

DESCRIPTION

These pigtails have an additional wire to allow connection to the Commercial Mobile genet continuous stop feature.

BENEFITS

Allows the operator to lock the genset out so a passerby cannot start it.

COMPATIBILITY

HGJAD, HGJAE



0338-4155-01 GASOLINE

Pigtail to Generator, 10 Feet with Continuous Stop Wire

0338-4155-02 GASOLINE

Remote Panel Harness—30 Foot with Continuous Stop Wire

DESCRIPTION

Remote panel harness that mates with the remote panel connector on the generator to the connector on the remote panel for gasoline and LP generators with an additional wire to allow connection to the Commercial Mobile genet continuous stop feature.

BENEFITS

Allows the operator to lock the genset out so a passerby cannot start it.

COMPATIBILITY

HGJAD, HGJAE



0338-3513New Generator Adapter Harness

DESCRIPTION

For new gasoline and LP generators. Harness assembly that mates with the remote panel connector at the generator and adapts to the wiring of the "old-style" remote panel connector at the generator.

COMPATIBILITY

HGJBB, KY, HGJAx



0338-3572 GASOLINE

Pigtail to Control Panel

0338-3573 DIESEL

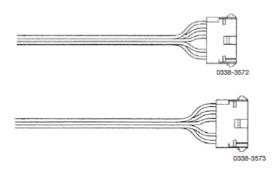
Pigtail to Control Panel

DESCRIPTION

Features a connector that mates with the connector at the remote panel connector and 6 inches of wire without terminals.

PART NO.	FOR USE WITH CONTROL PANELS
0338-3572	0300-5331
	0300-5332
	0300-5333

0338-3573	0300-4939
	0300-4940
	0300-4941
	0300-4942
	0300-4943
	0300-4944
	0300-5027
	0300-5218



New Remote Panel Adapter Harness

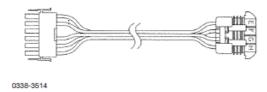
DESCRIPTION

For gasoline and LP generators with the "old-style" 6 pin remote panel connector. Harness assembly that mates with the "old-style" remote panel connector at the generator and adapts to the new-style 8 pin remote panel harness.

COMPATIBILITY

KV Spec A-E

KY Spec A-E



0338-3526

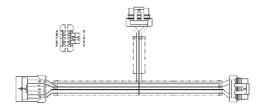
Junction Harness

DESCRIPTION

Harness to connect a DC gauge kit and a remote panel or two remote panels.

COMPATIBILITY

HDKAL



ENERGY COMMAND CONTROLS AND HARNESSES

018-02020

Energy Command EC-20

DESCRIPTION

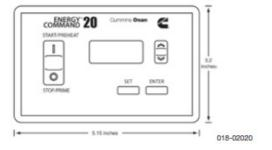
Generator and battery monitoring system. Manual start/stop switch, digital generator hour meter, diagnostic t fault messages, service reminders, battery state of charge gauge and battery voltage.

COMPATIBILITY

HGJBB, KY, HGJAx, HDKBx, HDKAx, HDKCx



018-02020



018-02030

Energy Command EC-30

DESCRIPTION

Auto generator start with generator and battery monitoring system. Auto generator starting based on low voltage or air conditioner demand. Manual start/stop switch, digital generator hour meter, diagnostic

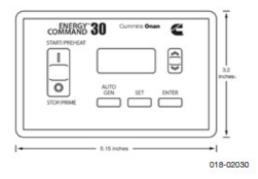
fault messages, service reminders, battery state of charge gauge and battery voltage.

COMPATIBILITY

HGJBB, KY, HGJAx, HDKBx, HDKAx, HDKCx



018-02030



044-00075

EC Wiring Harness for Gasoline and LP Generators—25 ft

044-00076

EC Wiring Harness for Quiet Diesel Generators—25 ft

DESCRIPTION

Remote wiring harness with compatible connectors from the generator to either the EC-20 or EC-30 control.

COMPATIBILITY

PART NO.	FOR USE WITH MODELS			
044-00075	HGJBB, KY, HGJAx			
044-00076	HDKBx, HDKAx, HDKCx			



044-00075



044-00076

044-00077

EC Wiring Harness—18 Inch

DESCRIPTION

18-inch pigtail with compatible connector for the EC-20 and EC-30 allowing custom wire harness configurations.

COMPATIBILITY

HGJBB, KY, HGJAA, HGJAB, HGJAD, HGJAE, HDKAH, HDKAK, HDKAT, HDKAU, HDKAV, HDKCA, HDKCB, HDKCC, HDKCD



044-00077

ELECTRICAL KITS

0320-1572

Circuit Breaker Kit-30 Amp

DESCRIPTION

Replaces 20 amp breaker when two 30 amp single pole breakers are required.

INSTRUCTION SHEET

G025

COMPATIBILITY

HGJAx

0320-1683

Circuit Breaker Kit—20 Amp

DESCRIPTION

Replaces one of the 30 amp breakers when a 20 amp and 30 amp breaker are required.

INSTRUCTION SHEET

C336

COMPATIBILITY

HGJAx

AC CONDUITS & JUNCTION BOX KITS

042-00053

Non-Metallic Conduit—38 Inches

042-00079

Metallic Conduit-60 Inches

DESCRIPTION

Used with gasoline and LP generators. Features ½ diameter metallic or non-metallic liquid-tight conduit with a liquid-tight connector at one end. Custom length conduits available on request.

INSTALLATION NOTES:

Can be installed above or below floor.

COMPATIBILITY

HGJBB, KY, HGJAx



042-00053



042-00079

042-00050

Non-Metallic Conduit with 2 Connectors—38 Inches

DESCRIPTION

Used with 1 phase—120 volt diesel generators. Features ¾ inch diameter non-metallic liquid-

tight conduit filled with 5 #8 wires and liquid-tight connectors. Custom length conduits available on request.

INSTALLATION NOTES:

Can be installed above or below floor.

COMPATIBILITY

HDKAx





042-00006

Non-Metallic Conduit with 2 Connectors—38 Inches

DESCRIPTION

Used with 1 phase—120/240-volt diesel generators. Features ¾ inch diameter non-metallic liquid-tight conduit filled with 3 #8 wires and liquid-tight connectors. Custom length conduits available on request.

INSTALLATION NOTES:

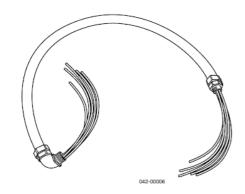
Can be installed above or below floor.

COMPATIBILITY

HDKBx, HDKCx



042-00006



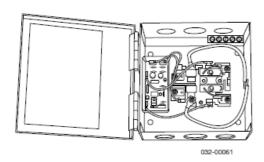
AC TRANSFER SWITCHES

032-00061

Transfer Switch—30 Amp

DESCRIPTION

Includes ½-¾ inch knockouts.



032-00093 *Transfer Switch—50 Amp*

DESCRIPTION

50 amp rated RV transfer switch



BATTERY CABLES-#2 AWG

DESCRIPTION

#2 AWG battery cable supplied with ring terminals—3/8 inch at each end.

PART NUMBER	LENGTH (FT)
048-00047	2 ft
048-00049	2-1/2 ft
048-00051	3 ft
048-00053	4 ft
048-00226	6 ft
048-00238	8 ft
048-00063	9 ft
048-00233	10 ft
048-00038	20 ft
048-00232	26 ft



048-00047 - 048-00233

048-00037Raw Battery Cable (by the inch)



048-00037

LP FUEL SYSTEM ACCESSORIES

LP FUEL LINES

LPG High Pressure #8 Fuel Lines with one straight swivel female fitting and one 90 degree swivel female fitting.

PART NUMBER	LENGTH (FT)
038-00209	6 ft
038-00213	9 ft
038-00185	10 ft
038-00211	12 ft

INSTALLATION NOTES

Approved for use under floor



040-00123





Size: ½ Nominal ID X ½ 37 o flare seal angle

LP BRASS FITTINGS

040-00123Straight Flare Fitting

DESCRIPTION

1/2 Male 45 Flare x 1/2 Male NPT



040-00163Straight Flare Fitting

DESCRIPTION

1/2 Male 45 Flare x 3/8 Male NPT



040-00163

040-00063Branch Tee

DESCRIPTION

3/8 Male NPT x 3/8 Female NPT



040-00063

PRESSURE REGULATORS

699-01049

Regulator-2 Stage with Vent at 6 o'clock

DESCRIPTION

Features a ¼ Female NPT Inlet and a 3/8 Female NPT outlet. 11 inches WC. 160k btu/he capacity.

INSTALLATION

Install with vent pointing down for vertical installation.



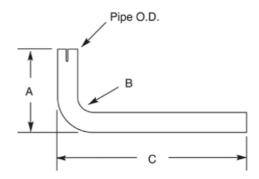
TAILPIPE & EXHAUST KITS

Plan each individual exhaust system carefully. A proper installation is not only vapor-tight, but is quieter and safer. Be sure to check all applicable vehicle standards and state and federal codes regarding exhaust installations for the vehicle the generator is being installed into. Be sure the installation meets all the applicable codes and requirements. Refer to the proper Onan instruction sheet and installation manual for recommendations and important safety precautions to follow when installing an exhaust system.

Onan generators have a built-in USDA Forest Service approved spark arrestor muffler. It is necessary to equip the generator with a tailpipe during the installation.

For custom tailpipes, please contact Cummins Elkhart Parts Sales at (574) 262-4611.

90 DEGREE TAILPIPES

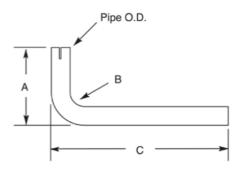


DESCRIPTION

18 Gauge aluminized 90 degree tailpipes

PART NO.	PIPE O.D.	LENGTH A	BEND B	LENGTH C
046-00789	1-1/4 in	3-1/2 in	90 deg	25-1/2 in
046-01235	1-1/4 in	6 in	90 deg	36 in
046-00547	1-1/4 in	12 in	90 deg	36 in
046-01889	1-1/4 in	20 in	90 deg	36 in
046-02382	1-1/2 in	6 in	90 deg	30 in
046-01096	1-1/2 in	9 in	90 deg	36 in
046-00949	1-1/2 in	12 in	90 deg	36 in
046-01277	1-1/2 in	32 in	90 deg	36 in

90 DEGREE TAILPIPE KITS



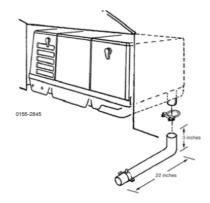
DESCRIPTION

18 Gauge aluminized 90 degree tailpipes kits that include a clamp and hanger

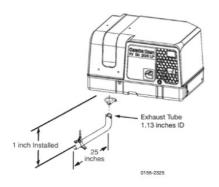
PART NO.	PIPE O.D.	LENGTH A	BEND B	LENGTH C	HANGER
0155- 2845	1-1/4 in	3-1/2 in	90 deg	21-7/8 in	See image
031- 00064	1-1/4 in	3-1/2 in	90 deg	25-1/2 in	034-00032
031- 00080	1-1/4 in	3-1/2 in	90 deg	25-1/2 in	034-00033
0155- 2325	1-1/4 in	3-1/2 in	90 deg	25-1/2 in	0155-2174
0155- 3481-01	1-1/2 in	9-3/4 in	90 deg	22-3/4 in	0155-2174
0155- 3481-02	1-1/2 in	9-3/4 in	90 deg	26-3/4 in	0155-2174
031- 00178	1-1/2 in	9-3/4 in	90 deg	26-3/4 in	034-00014



0155-2845













0155-2174





034-00014

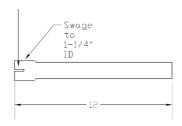
STRAIGHT TAILPIPES AND KITS

DESCRIPTION

Straight tailpipe. Kits include hangers and clamps.



0155-2850

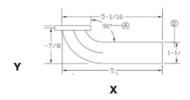


PART NO.	INLET ID	OUTLET OD	LENGTH	KIT
046-01418	1-1/4 in	1-1/4 in	12 in	No
0155-2850	1-1/4 in	1-1/4 in	12 in	Includes clamp
031-00300	1-1/4 in	1-1/4 in	36 in	Includes clamp and hanger
A046F728	1-1/4 in	1-1/4 in	36 in	Includes clamp and hanger
046-01496	1-1/4 in	1-1/4 in	60 in	No
046-00963	1-1/2 in	1-1/2 in	36 in	No

COMPATIBILITY

SIZE	FOR USE WITH MODELS
1-1/4 in O.D.	HGJBB, KY, HDZAA
1-1/2 in O.D.	HGJAx , HDKBx , HDKAx , HDKCx

EXHAUST ELBOWS WITH FLANGES



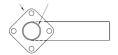
DESCRIPTION

90 degree exhaust elbows that connect to the flange on the muffler.

PART NO.	PIPE O.D.	LENGTH Y	LENGTH X	FLANGE	COMPATIBILITY
030- 00095	1-1/8 in	2 in	5 in	030- 00094	HGJBB
A041H694	1-1/8 in	2 in	5 in	030- 00094	HGJBB
030- 00072	1-3/8 in	1-3/8 in	6-5/8 in	030- 00078	HGJAx
A026E097	1-3/8 in	1-3/8 in	6-5/8 in	030- 00078	HGJAx
030- 00100	1-3/8 in	2-1/8 in	4-3/8 in	030- 00078	HGJAx
030- 00073	1-3/8 in	2-1/2 in	6-5/8 in	030- 00030	HDKAx, HDKBx
A026E098	1-3/8 in	2-1/2 in	6-5/8 in	030- 00030	HDKAx, HDKBx
030- 00074	1-3/8 in	2 in	6-5/8 in	030- 00079	HDKCx
A026E082	1-3/8 in	2 in	6-5/8 in	030- 00079	HDKCx
030- 00035	1-3/8 in	2-1/8 in	6-3/8 in	030- 00079	HDKCx



030-00025 & 030-00094 Flange



030-00078 Flange



030-00030 & 030-00079 Flange

EXHAUST ELBOWS WITHOUT FLANGE

046-01539

Elbow Adapter

DESCRIPTION

90 degree elbow designed to slip over 1-1/8 inch muffler outlet with a 1-3/8 O.D. outlet for a 1-1/2 inch OD tailpipe to connect over.

0155-2847

Elbow Adapter Kit

DESCRIPTION

90 degree elbow (046-01539) with clamp.

INSTALLATION NOTES

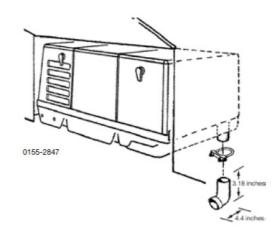
An additional tailpipe, clamps and hangers will be required to complete the installation.

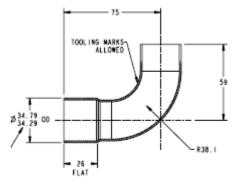
KIT INCLUDES

Exhaust elbow and clamp

COMPATIBILITY

KY, HDZAA

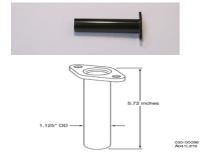






0155-2847

EXHAUST DOWN TUBES WITH FLANGES



DESCRIPTION

Connects to the muffler flange

PART NO.	PIPE 0.D.	DIM DOWN	FLANGE	GASKET/ HDWE	COMPATIBILITY
030- 00107	1-1/8 in	3 in	030- 00094		HGJBB
030- 00096	1-1/8 in	5-3/4 in	030- 00094		HGJBB
A041L816	1-1/8 in	5-3/4 in	030- 00094		HGJBB
030- 00105	1-1/8 in	8 in	030- 00094		HGJBB
030- 00103	1-1/8 in	10 in	030- 00094		HGJBB
030- 00011	1-3/8 in	2-3/4 in	030- 00025		HGJAx, HDKAx, HDKCx
030- 00007	1-3/8 in	2-3/4 in	030- 00025	Hdwe	HGJAx, HDKAx, HDKCx
030- 00009	1-3/8 in	2-3/4 in	030- 00025	Gasket & Hdwe	HGJAx, HDKAx, HDKCx
030- 00064	1-3/8 in	3-1/8 in	030- 00025		HGJAx, HDKAx, HDKCx
0155- 2610	1-3/8 in	3-1/8 in	030- 00025		HGJAx, HDKAx, HDKCx
030- 00019	1-3/8 in	4 in	030- 00025		HGJAx, HDKAx, HDKCx
030- 00097	1-3/8 in	4-1/2 in	030- 00025		HGJAx, HDKAx, HDKCx
030- 00015	1-3/8 in	5 in	030- 00025		HGJAx, HDKAx, HDKCx
030- 00063	1-3/8 in	6-1/2 in	030- 00025		HGJAx, HDKAx, HDKCx
030- 00067	1-3/8 in	7-1/8 in	030- 00025		HGJAx, HDKAx, HDKCx
0155- 2424	1-3/8 in	7-1/8 in	030- 00025		HGJAx, HDKAx, HDKCx

EXHAUST HANGERS

034-00033

Hanger Bracket for 1-1/4 inch OD Pipe—5 Inch

0155-2174 / 034-00014

Hanger Bracket for 1-1/2 inch OD Pipe—6-1/2 Inch

034-00015

Hanger Bracket for 1-1/2 inch OD Pipe—10-1/2 Inch

DESCRIPTION

Flexible bracket segment speeds installation, reduces rigid tailpipe stresses and minimizes transmitted vibration to the chassis.





0155-2174





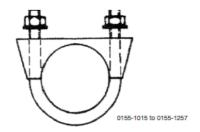




EXHAUST CLAMPS

CLAMPS

PART NUMBER	PIPE SIZE
034-00003	1-1/8 inch
034-00002	1-1/4 inch
034-00005	1-3/8 inch
034-00001	1-1/2 inch
034-00006	1-5/8 inch





EXHAUST SHIELD

026-00344

Exhaust Shield 6 Inch

DESCRIPTION

Exhaust heat shield—6 inches in length with 4 slotted holes for installation (clamps sold separately).

COMPATIBILITY

1-1/4" and 1-1/2" OD tailpipes

026-00345

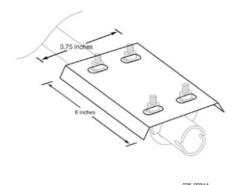
Exhaust Shield 12 Inch

DESCRIPTION

Exhaust heat shield—12 inches in length with 4 slotted holes for installation (clamps sold separately).

COMPATIBILITY

1-1/4" and 1-1/2" OD tailpipes





026-00344

UNIQUE EXHAUST ACCESSORIES

046-00631

Chrome Tailpipe Tip

DESCRIPTION

Fits over 1-1/2 inch O.D. tailpipe, 10 inches long.

COMPATIBILITY

HGJAA, HGJAB, HGJAD, HGJAE, HDKBB, HDKBC, HDKAH, HDKAK, HDKAT, HDKAU, HDKAV, HDKCA, HDKCB, HDKCC, HDKCD





Exhaust Resonator

DESCRIPTION

Constructed of aluminized steel, this resonator is designed to be installed over 1-1/4 inch O.D. tailpipe.

BENEFITS

Softens exhaust noise and can reduce sound levels in some installations up to one dB(A).

INSTALLATION NOTES:

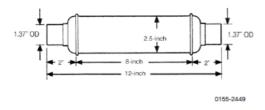
Requires a 1-3/8" inch pipe clamp reference part number 034-00005, sold separately. Inlet stamped on part.

COMPATIBILITY

HGJBB, KY



0155-2449



0155-2068

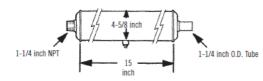
Muffler

DESCRIPTION

USDA Forest Service approved spark arrestor muffler.

COMPATIBILITY

HDKAL



Inlet (1-1/4 NPT)



0155-2262

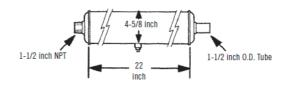
Muffler

DESCRIPTION

USDA Forest Service approved spark arrestor muffler.

COMPATIBILITY

HDKAG



Inlet (1-1/2 NPT)



0155-2653

Exhaust Resonator

DESCRIPTION

Mates with 1-1/4 OD exhaust pipe. Constructed of aluminized steel.

BENEFITS

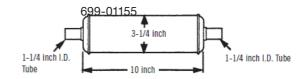
Softens exhaust noise and can reduce sounds levels in some installations up to one dB(A).


INSTALLATIONS NOTES

Requires a 1-3/8 inch OD pipe clamp (sold separately). Inlet stamped on part.

COMPATIBILITY

HDKAL, HDKAG





FLEX TAILPIPES

699-01154

Flex Tube w/90 Deg Bend-8 Inch

699-01155

Flex Tube w/90 Deg Bend-12 Inch

699-01157

Flex Tube w/90 Deg Bend-24 Inch

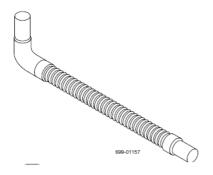
DESCRIPTION

Flex tubes with 1-1/8 inch OD ends.

COMPATIBILITY

HGJBB, KY, HDZAA





PROTEC PTO ACCESSORIES

DISPLAY PANEL

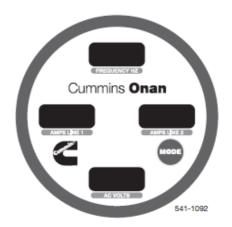
0541-1092

Single Phase

LED DISPLAY METER

This LEC display meter can be used to display amps, volts and Hz of the system. Kit contains meter, current transformers, voltage transformer, wiring harnesses and instructions.





HYDRAULIC GENERATOR ACCESSORIES

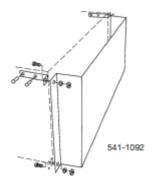
RBAA/RBAB HYDRAULIC GENERATOR ACCESSORIES

Enclosure Kit (Air Discharge)

DESCRIPTION

Attaches to the side of the CMHG genset. Allows air to be blown up or down.

P/N	KW	SPEC
0541-0873	6,8,10	A-D
0541-0911	15	A-D
0541-1012	20,25	A-B



0338-4086Harness—Valve, 15 ft Extension

DESCRIPTION

From the genset to the solenoid valve on the pump manifold.



0338-4087 Harness—Meter (Power), 15 ft Extension

DESCRIPTION

From the genset to the FRC display



0338-4088Harness—Sensor (Temp), 15 ft Extension

DESCRIPTION

From the FRC display to the temperature sensor located on the filter assembly on the reservoir

0338-4089

Harness—AC (Sense), 15 ft Extension

DESCRIPTION

From the genset to the FRC display.

FAN CONVERSION KITS

0130-4121

Sucker Fan

DESCRIPTION

Fan only. Converts a pusher fan generator to a suction fan generator. Pulls air through radiator towards engine.

COMPATIBILITY

HDKAG

0130-4556

Pusher Fan

DESCRIPTION

Fan only. Converts a sucker fan generator to a pusher fan generator. Pushes air from engine through radiator.

COMPATIBILITY

HDKAG

0130-5042

Sucker Fan

DESCRIPTION

Fan only. Converts a pusher fan generator to a suction fan generator. Pulls air through radiator towards engine.

COMPATIBILITY

HDKAL beginning with Spec B

0130-5041

Pusher Fan

DESCRIPTION

Fan only. Converts a sucker fan generator to a pusher fan generator. Pushes air from engine through radiator.

COMPATIBILITY

HDKAL beginning with Spec B



0140-3214

Ducting Kit

DESCRIPTION

For use with suction fan generators when mounted in compartments.

KIT INCLUDES

Air duct, hoses and hardware.

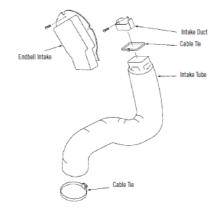
INSTRUCTION SHEET

G407

COMPATIBILITY

HDKAL, HDKAG





COOLANT OVERFLOW RECOVERY

0130-2781

Coolant Overflow Recovery Kit

DESCRIPTION

One quart capacity. Fits with standard vented cap. Allows recovery of coolant in high ambient operation.

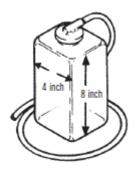
INSTRUCTION SHEET

A304

COMPATIBILITY

HDKAL, HDKAG







Cummins Inc. 1400 73rd Ave. NE Minneapolis, MN 55432 U.S.A.

Phone: 1-800-CUMMINS™ (1-800-286-6467) Internet: rv.cummins.com

All Rights Reserved. Cummins, Onan and the "C" logo are registered trademarks of Cummins Power Generation.

Bulletin 5410860 (F-0832E) 9/19 ©2019 Cummins Inc.